
PRINTABLE PHOTO BOOTH PROPS AND SIGNS

0

de





Pencil Foam-backed poster board Spray mount or glue Grilling skewers or popsicle sticks Exacto knife or sharp cutting blade



Instructions:

- 1. Print and cut out each prop.
- 2. Place the cutouts on the back of the foam and use a pencil to trace the shapes.
- 3. Using an exacto knife, cut out the foam shapes.
- 4. Glue the printed cutouts to the foam backing.
- 5. Tape the skewers or popsicle sticks to the back side of the props (as needed). Have fun!


This printable was created exclusively for **The Dating Divas** {www.thedatingdivas.com} by **The Inked Leaf Custom Designs** {www.theinkedleaf.com}.



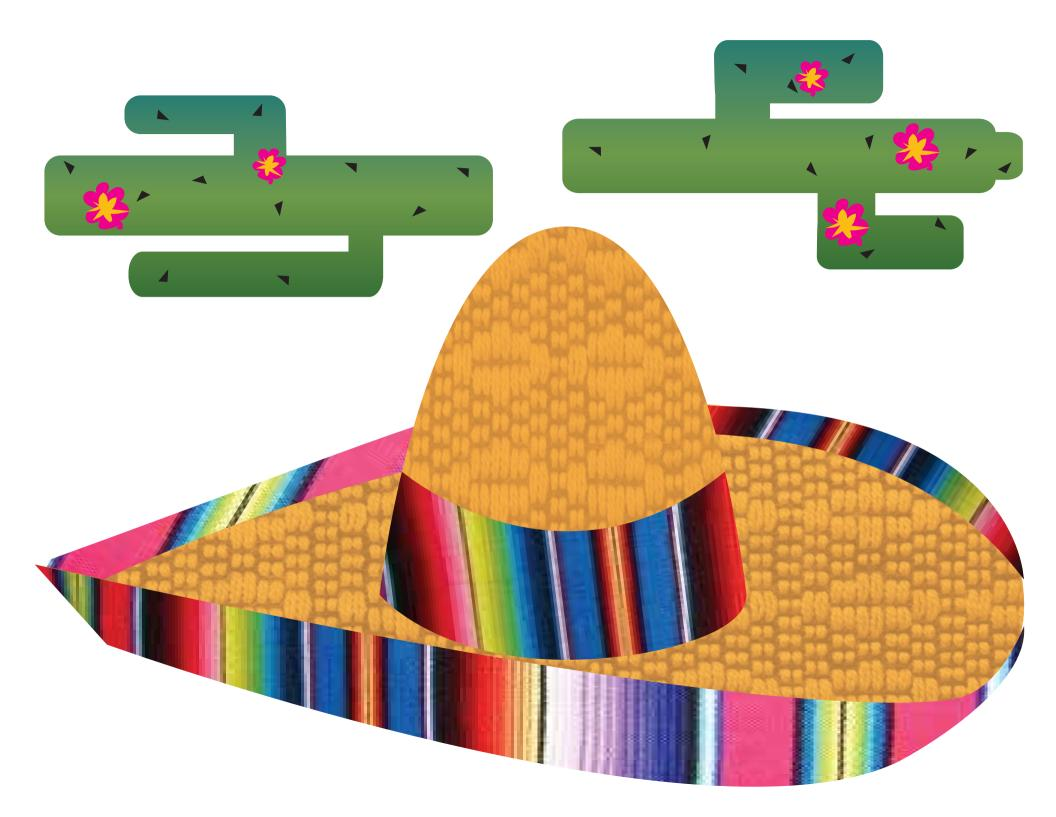












THIS DOWNLOAD IS FOR PERSONAL USE ONLY! Please do not share this design with anyone else or give this design out via email or any other way. We would greatly appreciate it if you would direct those who may be interested back to www.thedatingdivas.com.

